
## ELITE AIR BIKE

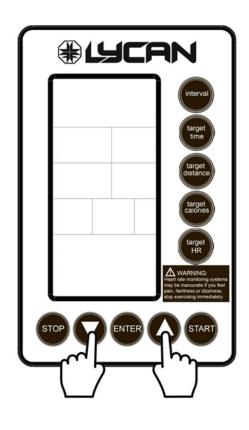




#### 1. REMOVE ONE BATTERY FIRST



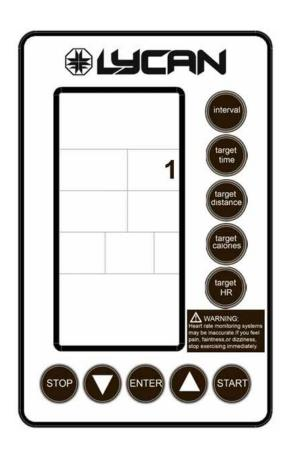
## 2. PRESS UP AND DOWN BUTTON TOGETHER (STILL PRESS), AND THEN PUT BATTERY BACK TO BATTERY BOX.



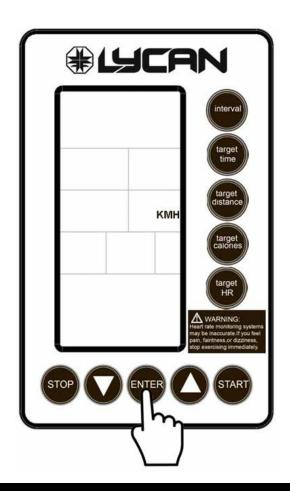




### 3. THEN, CONSOLE WILL SHOW 1

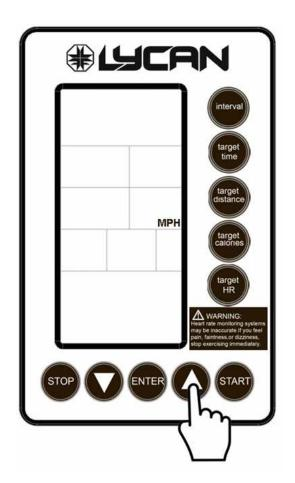


4. PRESS "ENTER" BUTTON, YOU WILL SEE "KMH"

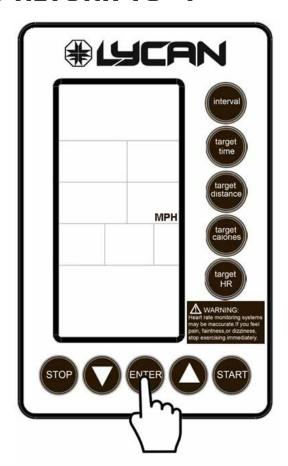


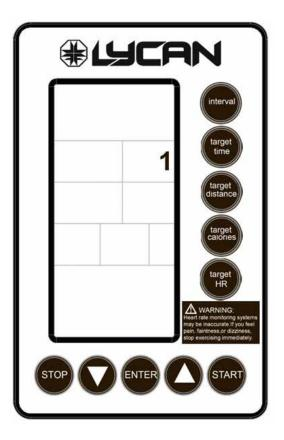


#### 5. PRESS UP OR DOWN BUTTON, AND YOU WILL SEE MPH/KMH SWITCH



### 6. CHOOSE MPH, THEN PRESS "ENTER" BUTTON, AND RETURN TO "1"







# 7. PRESS STOP BUTTON, AND THEN RETURN BACK TO START SCREEN. IT SHOWS MPH (IMPERIAL UNIT)

